Focus on Food Issue 2

How Does Your Food Measure Up?

In this issue...

Page 2 Coming Soon! The New Nutrition Facts Label Page 2 Don't Be Confused: Density vs. **Nutrient Density** Page 2 Spinach, You're So Dense What's up with those labels on the Page 3 front of packages? Now Serving... Nutrition Facts Label Page 3 Handy Portion Size Estimates Page 4 Page 5 Test your knowledge! Take our **Nutrition Facts Label quiz!**



Ideally, everyone has a kitchen scale and several different sized measuring cups and spoons so that measuring out or scaling up a recipe is no problem. However, this is not always the case so having these common conversions handy can be helpful.

| 1 Gallon = 4 quarts 8 pints 16 cups 128 fluid ounces 3.8 liters | 1 Quart = 2 pints 4 cups 32 fluid ounces .95 liters | 1 Pint = 2 cups 16 fluid ounces .48 liters |
|---|--|---|
| 1 Cup = 8 fluid ounces 240 milliliters | 1/4 Cup = 4 tablespoons 12 teaspoons 2 fluid ounces 60 milliliters | 1 Tablespoon = 3 teaspoons 1/2 fluid ounce 15 milliliters |



Are you eating a portion or a serving?

The difference between a portion and a serving size can be confusing. A person selects a subjective amount of food to eat to determine their portion. The serving size of a food is located on the Nutrition Facts Label found on the packaging of the food. This serving size is a reference amount of food determined and regulated by the Food and Drug Administration (FDA).

Serving size is listed on the Nutrition Facts Label as a measurement of food, often in cups, tablespoons, teaspoons, or ounces.

Turn the page for more info on Nutrition Facts

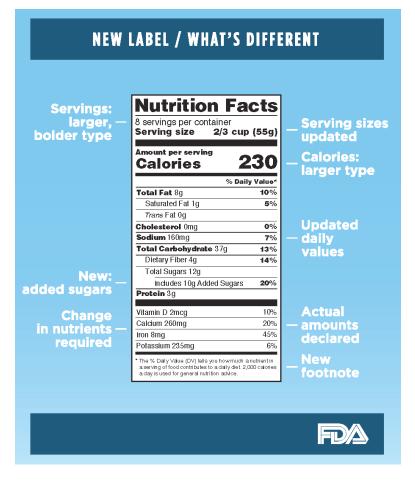
Labels!

Did you know?

The Nutrition Facts Label is changing! Check out page 3 to learn more!

Coming Soon! The New Nutrition Facts Label

Coming soon to a product near you is a brand new Nutrition Facts Label. Starting in July 2017, these new labels began popping up everywhere. Here's what to expect.





Don't Be Confused: Density vs. Nutrient Density

You may have heard the term "nutrientdense" when referring to a food item that is generally recognized as being a healthier option. The nutrient density of a food is the proportion of nutrients within that given food.

Foods that are considered nutrient-dense are in all five food groups and include:

- Brightly colored fruits and 100% fruit juice
- Vibrantly colored vegetables
- Whole grain, fortified, and fiber-rich grain foods
- Low-fat and fat-free milk, cheese, and yogurt
- Lean meats, poultry, fish, eggs, beans, and nuts

Spinach, You're So Dense



The amount of food considered a serving may depend upon the **density** of a food. The density of food is the compactness and amount of space a food takes up. For example, 2 cups of raw spinach is considered 1 serving of vegetables, whereas 1 cup of cooked spinach is considered 1 serving of vegetables. (See Lesson 4 for more information about MyPlate)

This dramatic change in size happens due to water being drawn out during the cooking process.



What's up with those labels on the front of packages?

The FDA is the government agency that rules on what companies are allowed to say on their packages. Certain kinds of labels are permitted as long as they aren't misleading.

Health Claims describe a relationship between a food item and reduced risk of disease. These claims must meet certain criteria and be authorized by the FDA.

Example health claim:

"Healthful diets with adequate folate may reduce a woman's risk of having a child with a brain or spinal cord defect."

Nutrient Content Claims use terms like free, high, and low to describe the amount of a nutrient in a food and if the food has less when compared to similar food.

Example nutrient content claim: "Reduced Sodium"

Structure/Function Claims describe an intended effect of a nutrient or ingredient on a structure or function of the body. These claims can include benefits to or maintenance of a body structure or function.

Example structure/function claim: "Calcium Builds Strong Bones"

Now Serving...Nutrition **Facts Label**

Knowing the serving size of a food allows for calculation of the total amount of calories and nutrients.

Here's an example of a Nutrition Facts Label...

Macaroni and Cheese

Nutrition Facts

2 serving per container Serving Size 1 cup

Amount per serving

| Calories | 250 |
|-------------------------------|-------------|
| % Dail | y Value* |
| Total Fat 12g | 18% |
| Saturated Fat 3g | 15% |
| Trans Fat 3g | |
| Cholesterol 30mg | 10% |
| Sodium 470mg | 20% |
| Total Carbohydrate 31g | 10% |
| Dietary Fiber 0g | 0% |
| Total Sugars 5g | |
| Includes 0g of Added Sugar | s 0% |
| Protein 5g | 2% |
| Vitamin D 0mcg | 0% |
| Calcium 272mg | 20% |
| Iron 1mg | 4% |
| Potassium 100mg | 2% |

*The % Daily Value (DV) tells you how much a nutrient in a serving of food contributes to a daily diet. 2,000 calories a day is used for general nutrition advice

There are two servings per container.

One serving of this product is 1 cup of Macaroni & Cheese.

Since there are 2 servings per container, if you wanted to eat the whole package, vou would need to multiply the other nutrients by 2 to determine your total.



Did you know?

Containers can be misleading.

This is especially true of beverages. Although it is common to drink an entire can or bottle, the serving size may actually only be for half the container. Be sure to read the Nutrition Facts Label carefully.

Handy Portion Size Estimates

Knowing how much food we're eating can help us be aware of the calories and nutrients we're consuming. But what do we do when there are no scales or measuring cups handy? One way to estimate portion sizes is to use hands for comparison. Fists, palms, thumbs and everyday objects can give us an idea of how our portion compares to a standard serving size.





One fist is about the same volume as 1 cup.

Food examples include dry cereal, fruit, and vegetables



Two fists are about the same volume as 2 cups.

Food examples include raw leafy greens, such as kale and spinach.



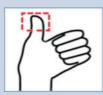
One palm is about the same size as 3 ounces of meat.

Food examples include chicken, beef, fish, and pork.



One thumb is about the same size as 1 tablespoon.

Food examples include ketchup and peanut butter.



One thumb tip is about the same size as 1 teaspoon.

Food examples include jam, butter, and margarine.




One baseball is about the same volume as 1 cup.

Food examples include dry cereal, fruit, and vegetables



One tennis ball is about the same volume as ½ cup.

Food examples include pasta and rice.



One deck of cards is about the same size as 3 ounces of meat.

Food examples include chicken, beef, fish, and pork.



One ping pong ball is about the same size as 2 tablespoons.

Food examples include salsa and hummus.



One golf ball is about the same size as ½ cup.

Food examples include dried fruit and nuts.

Adapted from Dairy Council of California (http://www.healthyeating.org/Healthy-Eating/Healthy-Living/Weight-Management/Article-Viewer/Article/348/Correct-Portion-Sizes-How-to-Keep-Portion-Distortion-in-Check.aspx) and Medline Plus (https://www.nlm.nih.gov/medlineplus/ency/patientinstructions/000337.htm).

Test your knowledge! Take our Nutrition Facts Label quiz!

- Which food has more calories per serving?
 - a. Food A
 - b. Food B
 - c. They are the same
 - d. There is no way to tell
- If someone ate the entire package of Food B, they would be eating...
 - a. 30 calories
 - b. 35 calories
 - c. 60 calories
 - d. 105 calories
- 3. Which food has more dietary fiber per serving?
 - a. Food A
 - b. Food B
 - c. They are the same
 - d. There is no way to tell
- 4. Which food has a larger portion size?
 - a. Food A
 - b. Food B
 - c. They are the same
 - d. There is no way to tell

Check your answers at the bottom of the page!



| Food A | | |
|-----------------------------|----|--|
| Nutrition Fac | ts | |
| 3.5 serving per container | | |
| Serving Size 1/2 cup | | |
| Amount per serving Calories | 35 | |
| % Daily Value* | | |
| Total Fat 0g | 0% | |
| Saturated Fat 0g | 0% | |
| Trans Fat 0g | | |
| Cholesterol 0mg | 0% | |
| Sodium 25mg | 1% | |
| Total Carbohydrate 7g | 2% | |
| Dietary Fiber 2g | 8% | |
| Total Sugars 3g | | |
| Includes 0g of Added Sugars | 0% | |
| Protein 1g | 2% | |
| Vitamin D 0mcg | 0% | |
| Calcium 52mg | 4% | |
| Iron 1mg | 4% | |
| Potassium 230mg | 7% | |

*The % Daily Value (DV) tells you how much a nutrient in a serving of food contributes to a daily diet. 2,000 calories a day is used for general nutrition advice

Food B

| F000 B | |
|-----------------------------|------------|
| Nutrition Fac | ts |
| 3.5 serving per container | |
| Serving Size 1/2 cup | |
| Amount per serving | 30 |
| Calories | 3 0 |
| % Daily | Value* |
| Total Fat 0g | 0% |
| Saturated Fat 0g | 0% |
| Trans Fat 0g | |
| Cholesterol 0mg | 0% |
| Sodium 280mg | 12% |
| Total Carbohydrate 6g | 8% |
| Dietary Fiber 2g | 0% |
| Total Sugars 3g | |
| Includes 0g of Added Sugars | 0% |
| Protein 1g | 2% |
| Vitamin D 0mcg | 0% |
| Calcium 52mg | 4% |
| Iron 1mg | 4% |
| Potassium 260mg | 7% |

*The % Daily Value (DV) tells you how much a nutrient in a serving of food contributes to a daily diet. 2,000 calories a day is used for general nutrition advice

The Results are In!

If you got all four right:

You are a Nutrition Facts Label reading pro! You know how to use serving sizes to make informed choices. Keep getting out there and learning more!

If you got two or three right:

You're on the right track! Try finding the information you missed in other pages of this newsletter to become a Nutrition Facts Label master!

If you got one or less right:

It just means you have more opportunities to learn. Read through the newsletter again.